

#### ST40300C

Technical Data Data Sheet N2589, REV.-

RoHS 🗭

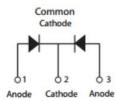
# ST40300C SCHOTTKY RECTIFIER

#### Features

- 175 °C T<sub>J</sub> operation
- Ultralow forward voltage drop
- High purity, high temperature epoxy encapsulation for enhanced mechanical strength and moisture resistance
- High frequency operation
- Trench MOS Schottky technology
- Terminals finish: 100% Pure Tin
- This is a Pb Free Device
- All SMC parts are traceable to the wafer lot
- Additional testing can be offered upon request



#### **Circuit Diagram**



## Applications

- Switching power supply
- Converters
- Free-Wheeling diodes
- Reverse battery protection

#### Maximum Ratings(limiting values, at 25 °C unless otherwise specified):

Characteristics	Symbol	Condition	Max.	Units
Peak Repetitive Reverse Voltage Working Peak Reverse Voltage DC Blocking Voltage	Vrrm V <sub>rwm</sub> Vr	-	300	V
Average Rectified Forward Current	I <sub>F (AV)</sub>	50% duty cycle @Tc=140°C, rectangular wave form	20(Per Leg) 40(Per Device)	А
Peak One Cycle Non-Repetitive Surge Current(Per Leg)	I <sub>FSM</sub>	8.3ms, Half Sine pulse	235	А

#### **Electrical Characteristics:**

Characteristics	Symbol	Condition	Тур.	Max.	Units
Forward Voltage Drop(Per Leg)*	V <sub>F1</sub>	@ 20A, Pulse, T <sub>J</sub> = 25 °C	0.89	0.92	V
	V <sub>F2</sub>	@ 20A, Pulse, T <sub>J</sub> = 125 °C	0.76	0.82	V
Reverse Current(Per Leg)*	I <sub>R1</sub>	$@V_R = rated V_{R,} T_J = 25^{\circ}C$	0.4	100	uA
	I <sub>R2</sub>	$@V_R = rated V_{R,} T_J = 125^{\circ}C$	0.09	10	mA

\* Pulse width < 300 µs, duty cycle < 2%

http://www.smc-diodes.com - sales@ smc-diodes.com -



Data Sheet N2589, REV.-

**Technical Data** 

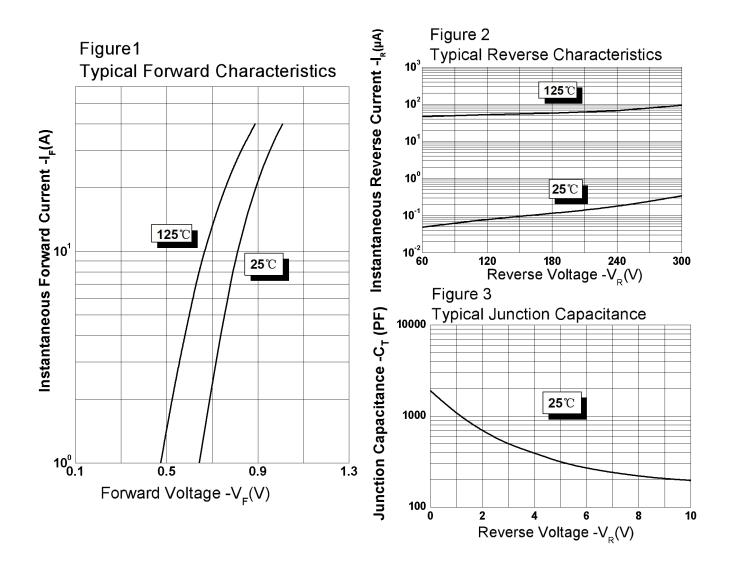
## ST40300C



# Thermal-Mechanical Specifications:

Characteristics	Symbol	Condition	Specification	Units
Junction Temperature	TJ	-	-55 to +175	°C
Storage Temperature	T <sub>stg</sub>	-	-55 to +175	°C
Typical Thermal Resistance Junction to Case	Rejc	DC operation	2.2	°C/W

## **Ratings and Characteristics Curves**





#### ST40300C

**Technical Data** Data Sheet N2589, REV.-

# RoHS

Tube Specification				Tube Specification(TO-220	
Device	Package	Weight	Shipping	7mm	
ST40300C	TO-220AB	2.0	50pcs / tube		
				530mm	

## **Marking Diagram**



#### Where XXXXX is YYWWL

32mm

ST 40 300

С

SSG

YΥ

L

WW

- = Device Type = Forward Current (40A)
  - = Reverse Voltage (300V)
  - = Configuration = SSG
- = Year
- = Week
  - = Lot Number

• China - Germany - Korea - Singapore - United States • • http://www.smc-diodes.com - sales@ smc-diodes.com •

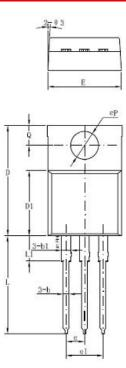


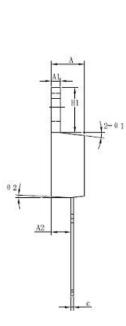
Technical Data Data Sheet N2589, REV.-





# Mechanical Dimensions TO-220AB





Symbol	Dimensions in millimeters			
	Min	Typical	Max	
A	3.56	-	4.83	
A1	0.51	-	1.4	
A2	2.03	-	2.92	
b	0.38	-	1.02	
b1	1.14	-	1.78	
С	0.31	-	0.61	
D	14.22	-	16.51	
D1	8.38	-	9.42	
E	9.65	-	10.67	
е	-	2.54	-	
e1	-	5.08	-	
H1	5.84	-	6.86	
L	12.7	-	14.73	
L1	-	-	6.35	
ΦΡ	-	3.56	-	
Q	2.54	-	3.43	

# China - Germany - Korea - Singapore - United States http://www.smc-diodes.com - sales@ smc-diodes.com -



#### Technical Data Data Sheet N2589, REV.-





#### DISCLAIMER:

1- The information given herein, including the specifications and dimensions, is subject to change without prior notice to improve product characteristics. Before ordering, purchasers are advised to contact the SMC Diode Solutions sales department for the latest version of the datasheet(s).

2- In cases where extremely high reliability is required (such as use in nuclear power control, aerospace and aviation, traffic equipment, medical equipment, and safety equipment), safety should be ensured by using semiconductor devices that feature assured safety or by means of users' fail-safe precautions or other arrangement.

3- In no event shall SMC Diode Solutions be liable for any damages that may result from an accident or any other cause during operation of the user's units according to the datasheet(s). SMC Diode Solution assumes no responsibility for any intellectual property claims or any other problems that may result from applications of information, products or circuits described in the datasheets.
4- In no event shall SMC Diode Solutions be liable for any failure in a semiconductor device or any secondary damage resulting from use

at a value exceeding the absolute maximum rating.

5- No license is granted by the datasheet(s) under any patents or other rights of any third party or SMC Diode Solutions. 6- The datasheet(s) may not be reproduced or duplicated, in any form, in whole or part, without the expressed written permission of SMC Diode Solutions.

7- The products (technologies) described in the datasheet(s) are not to be provided to any party whose purpose in their application will hinder maintenance of international peace and safety nor are they to be applied to that purpose by their direct purchasers or any third party. When exporting these products (technologies), the necessary procedures are to be taken in accordance with related laws and regulations..